

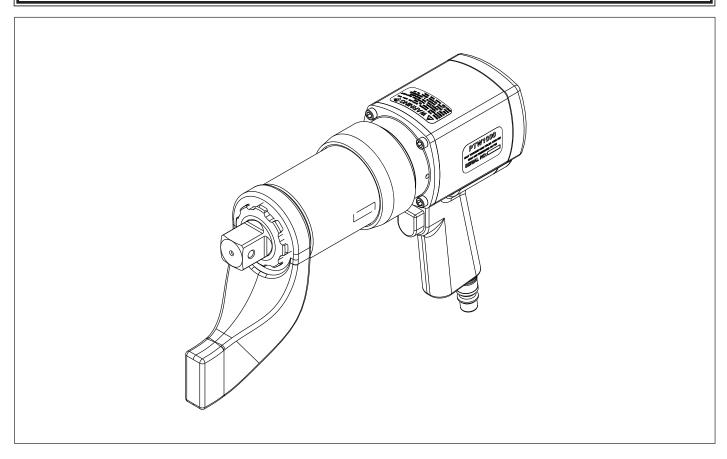
# **Repair Parts Sheet**

# Pneumatic Torque Wrench Model PTW1000

Document	Document	Document	Product Date Code
Number	Revision	Revision Date	Beginning With
L4081	F	04/2017	A

# **NOTICE:**

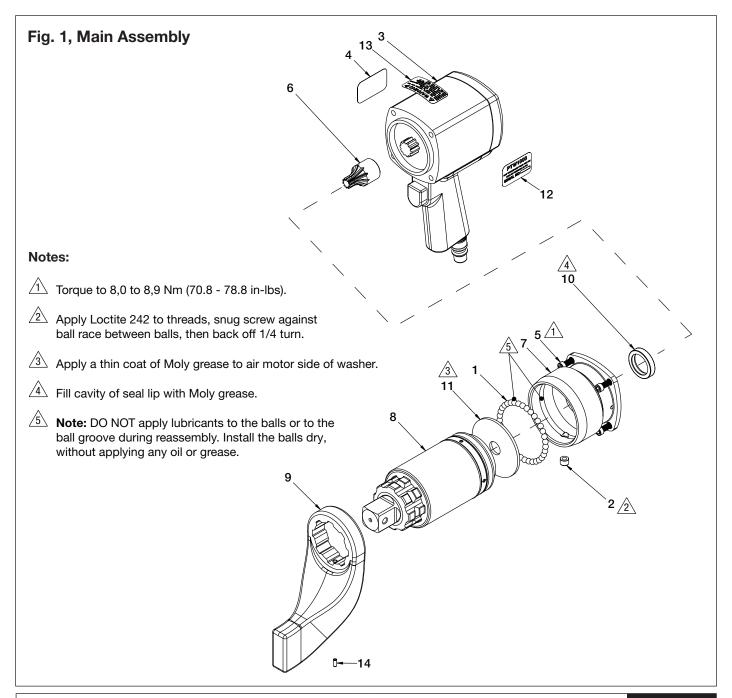
Enerpac recommends that all parts included in a service assembly or repair kit be installed to ensure optimum performance of the repaired product.



# **Table of Contents:**

Page	Page
Figure 1 - Main Assembly	Figure 4B - Extended Drive Components 7
Figure 2 - Air Motor Assembly3	Figure 5 - Filter/Regulator/Lubricator Assembly 8
Figure 3 - Gear Box Assembly4-5	Figure 6 - Protective Storage Case
Figure 4A - Accessories 6-7	

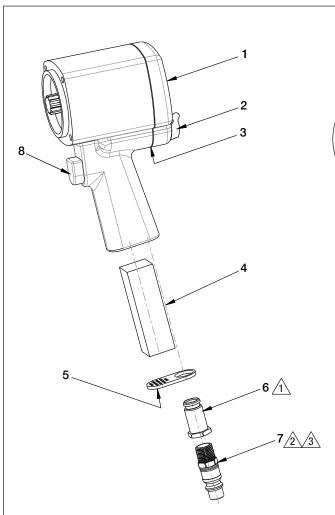
**APPRING** Disconnect tool from air supply before beginning any maintenance or repairs. Appropriate shop safety procedures are to be followed during disassembly and reassembly to minimize any possibility of injury.



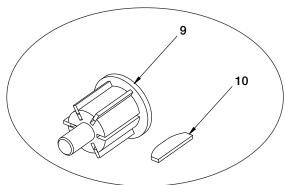
		Repair Pa	rts	List, I	Fig. 1		L4081	
Item	Part Number	Qty.	Description		Item	Part Number	Qty.	Description
1	★ B1007016	35	Ball, 1/4" Diameter		9	* ◆ DD5340900SR	1	Reaction Arm (standard)
2	★ BF3804027A	1	Set Screw, Cup Point		10	☆ DD5344476	1	Seal, Radial Lip
3	+ (See Fig. 2)	1	Assembly, Air Motor		11	★ DD5356108	1	Washer, Delrin
4	+ DD4500026	1	Decal, Brand PTW		12	+ DD5383026	1	Decal, PTW1000
5	★ DD4608028	4	SHCS, M6 x 1 - 14, SS		13	+ DD5496026	1	Decal, Warning
6	DD5168229SR	1	Pinion, Input, PTW		14	* ◆ DD5448600SR	1	Set Screw, Reaction Arm
7	DD5169101SR	1	Plate, Adaptor PTW		-	✿ DD5587600SR	A/R	Grease, Moly, 16 oz, 454 g
8	◆ (See Fig. 3)	1	Assembly, Gear Box					(A/R = Order as required)

- ◆ Included in service assembly TW1000RSR, Gearbox Assembly with Reaction Arm.
- \* Included in service assembly RATWS, Standard Reaction Arm.
- ★ Included in service assembly DD5356108SR, Swivel Hardware Kit.
- + Included in service assembly DD3237900SR, Air Motor Assembly Kit.
- ♣ Apply Moly grease as described in Fig. 1. See notes <a>3</a> and <a>4</a>

Note: Items included in service assemblies are not sold separately.



# Fig. 2, Air Motor Assembly



# Notes:

Install nut (item 6) so that it is snug against exhaust deflector plate (item 5). Torque to 4,1 to 6,7 Nm (3-5 ft-lbs). Note: Plate may crack if nut is tightened excessively.



Apply Loctite 545 to threads of coupling (item 7).



Torque coupling (item 7) to 33,9 to 61,0 Nm (25 - 45 ft-lbs) while holding nut (item 6) with a wrench, to prevent it from turning.

Repair Parts List, Fig. 2			ist, Fig. 2 L4081
Item	Part Number	Qty.	Description
1	+ DD3136259	1	Air Motor
2	DD5858147SR	1	Directional Control Knob
3	DD5914037SR	1	Gasket
4	+ DD3236116SR	1	Foam, Muffler - Air Motor
5	(included with item 1)	1	Exhaust Deflector Plate
6	(included with item 1)	1	Nut, Air Inlet
7	+ DD4847095SR	1	Coupling, Male 1/2" x 3/8" NPT
8	DD5855144SR	1	Trigger Kit (includes roll pin)
9	DD5472600SR	1	Replacement Rotor for Air Motor
10	DD5820600SR	1	Replacement Vanes for Air Motor (set of 6)
11	❖ DD5859016SR	1	Detent Service Kit (parts not shown)

<sup>+</sup> Included in service assembly DD3237900SR, Air Motor Assembly Kit.

Note: Items included in service assemblies and kits are not sold separately.

<sup>❖</sup> Detent service kit includes ball and spring for directional control spool (not shown).

Fig. 3, Gear Box Assembly 11 13 10

**Note:** During reassembly, be sure that all gear teeth and bearing interfaces are coated with Moly grease. See parts list, item 14.

■ ITEM 3: Apply Loctite 242 to setscrew threads. Install setscrew and tighten it until snug. Then, back-off setscrew 1/4 turn.

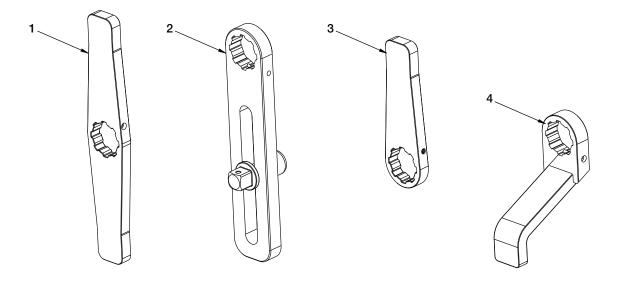
	Repair Parts L	ist, Fi	g. 3 L4081
Item	Part Number	Qty.	Description
1	♦ ★ ♦ (not sold separately)	1	O-Ring, Small
2	★◆ DD5440600SR	1	Gear Housing, TW1000
3	♦ ★ ♦ (not sold separately)	4	Set Screw
4	♦ ★ ◆ (not sold separately)	1	O-Ring, Large
5	★◆ DD5458600SR	1	Needle Roller Bearing, Drive Stage, TW1000
6	★◆ DD5441600SR	1	Assembly, Drive Stage, TW1000
7	★◆ DD5447600SR	1	Gear Carrier, Third Stage, TW1000
8	★◆ DD5445600SR	1	Gear Carrier, Second Stage, TW1000
9	<b>♦</b> ★ <b>♦</b> DD5446600SR	1	Planetary Gears, Second Stage, TW1000
10	★◆ DD5443600SR	1	Gear Carrier, First Stage, TW1000
11	<b>♦</b> ★ <b>♦</b> DD5444600SR	1	Planetary Gears, First Stage, TW1000
12	♦ ★ ◆ (not sold separately)	1	Thrust Washer
13	★◆ DD5442600SR	1	Ring Gear, TW1000
14	✿ DD5587600SR	A/R	Grease, Moly, 16 oz, 454 g

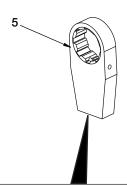
- ♣ Included in MKTW1000K Maintenance Kit.
- ★ Included in service assembly TW1000SR, Replacement Gearbox Assembly.
- ◆ Included in service assembly TW1000RSR, Replacement Gearbox Assembly with Reaction Arm. (See Fig. 1 for reaction arm and set screw.)
- Item includes set of three planetary gears with bearings.
- ♣ During reassembly, be sure that all gear teeth and bearing interfaces are coated with Moly grease.

A/R = Order as required.

Note: Items included in service assemblies are not sold separately.

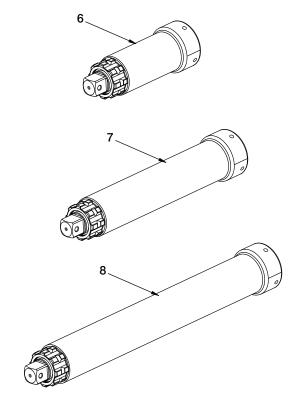
Fig. 4A, Accessories





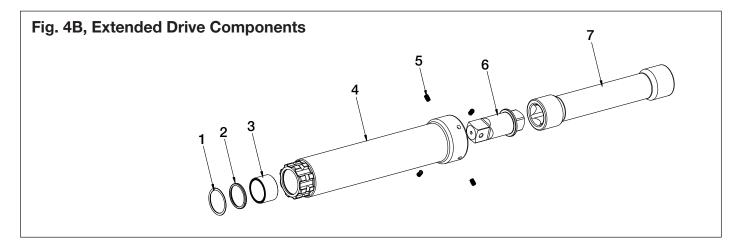
▲ WARNING Failure to observe and comply with the following instructions could result in failure of the blank reaction arm (item 5) during use. Death or personal injury could occur. Property damage may also occur.

- The blank reaction arm is NOT heat treated at the factory prior to shipment. It must be heat treated before use. DO NOT use the blank reaction arm if it has not been heat treated.
- The blank reaction arm is manufactured from SAE 4140-AQ alloy steel. Final heat treatment to Rockwell hardness Rc 38-42 is required after fabrication is completed.

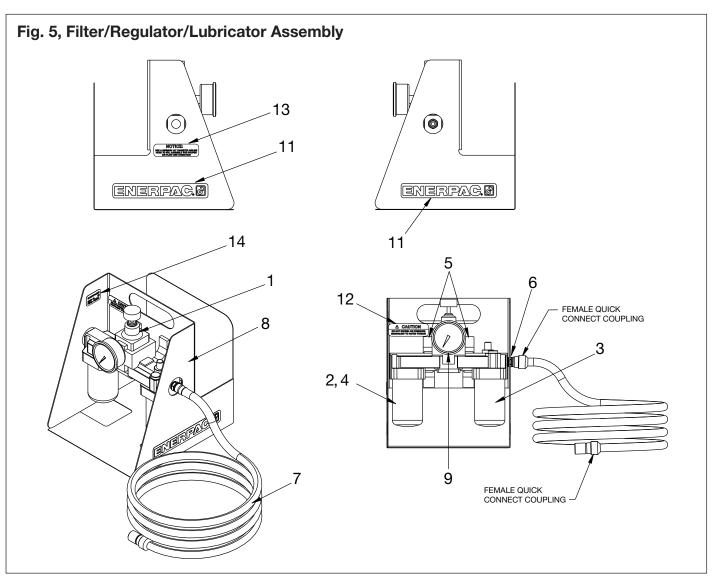


NOTICE: See Fig. 4B for service parts for items 6, 7 and 8.

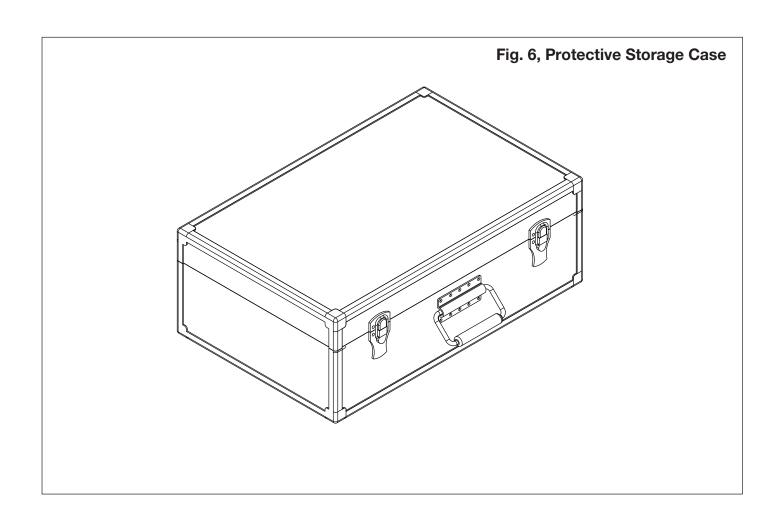
Repair Parts List, Fig. 4A L4081						
Item	Part Number	Qty.	Description			
		1	Reaction Arm, Straight, Double			
1	DSATWS	1	Screw, 1/4 - 28 x 2" long			
	1	Nylon Hex Nut, 1/4 - 28				
		1	Reaction Arm, Sliding			
2	SLRATWS	1	Screw, 1/4 - 28 x 2 - 1/4" long			
		1	Nylon Hex Nut, 1/4 - 28			
		1	Reaction Arm, Straight			
3	SRATWS	1	Screw, 1/4 - 28 x 2" long			
	1	Nylon Hex Nut, 1/4 - 28				
	1	Reaction Arm, Extended				
4	ERATWS	1	Screw, 1/4 - 28 x 2" long			
		1	Nylon Hex Nut, 1/4 - 28			
		1	Reaction Arm, Blank			
5	BLTWS	1	Screw, 1/4 - 28 x 2" long			
		1	Nylon Hex Nut, 1/4 - 28			
6	ED6TWS	1	Extended Drive, 6" long (See Fig. 4B)			
0	EDOTWS	1	Screw, 1/4 - 28 x 3/8" long			
7	ED10TMC	1	Extended Drive, 12" long (See Fig. 4B)			
1	ED12TWS	1	Screw, 1/4 - 28 x 3/8" long			
8	ED18TWS	1	Extended Drive, 18" long (See Fig. 4B)			
0	EDIQIMO	1	Screw, 1/4 - 28 x 3/8" long			
NOTIC	E: Mounting hardwa	re not s	shown. See Figure 1 for standard reaction arm.			



Repair Parts List, Fig. 4B						
Item	Di	rive Model / Part Nur	Qty.	Description		
	ED6TWS	ED12TWS	ED18TWS	Qty.	Description	
1	DD6632249SR	DD6632249SR	DD6632249SR	1	Snap Ring	
2	DD6633503SR	DD6633503SR	DD6633503SR	1	O-Ring	
3	DD6636039SR	DD6636039SR	DD6636039SR	1	Bushing	
4	DD6621001SR	DD6622001SR	DD6623001SR	1	Housing	
5	DD6638027SR	DD6638027SR	DD6638027SR	1	Set Screw (package of four)	
6	DD6560229SR	DD6560229SR	DD6560229SR	1	Square Drive	
7	DD6626104SR	DD6627104SR	DD6628104SR	1	Drive Extension	



	Repair Parts List, Fig. 5				
Item	Part Number	Qty.	Description		
1	DD5528600SR	1	Regulator Assembly		
2	DD5530600SR	1	Filter Assembly, Auto Drain		
3	DD5529600SR	1	Lubricator Unit		
4	DD5531600SR	1	Filter Element		
5	DD5532600SR	1	Mounting Bracket		
6	DD5767095SR	1	Fitting, 1/2" Male Coupling Plug x 1/2" - 14 NPT		
7	DD5534600SR	1	Hose Assembly, 10 Foot (with quick connect couplings)		
8	DD5533600SR	1	Enclosure		
9	DD5535600SR	1	Air Gauge		
10	DD5536600SR	1	Oil, Air System Lubricant (not shown)		
11	* DD4870026	2	Decal, Enerpac		
12	* DD5543026	1	Decal, Caution, Air Pressure		
13	* DD5544026	1	Decal, Notice, Air Flow		
14	* DD5578026	1	Decal, Product		
∦ Incl	uded as part of FRLDE	CAL Filt	er/Regulator/Lubricator Decal Set.		



Repair Parts List, Fig. 6				
Item Part Number Qty. Description				
1	DD4725530SR	1	Protective Storage Case, Models PTW1000	and PTW2000

# NOTES:

[	
=	

# NOTES:

# **Energac Worldwide Locations**

♦ e-mail: info@enerpac.com

### Australia and New Zealand

Actuant Australia Ltd. P O Box 6867 Wetherhill Park, NSW 1851 Block V Unit 3 Regents Park Estate 391 Park Road Regents Park NSW 2143 Australia

T +61 287 177 200 F +61 297 438 648

# Brazil

Power Packer do Brasil Ltda. Rua Luiz Lawrie Reid, 548 09930-760 - Diadema (SP) - Brazil T +55 11 5687 2211 Toll Free: 0800 891 5770

# China (Taicang)

Actuant (China) Industries Co. Ltd. No. 6 Nanjing East Road, Taicang Economic Dep Zone Jiangsu, China T +86 0512 5328 7500 +86 0512 5335 9690

Toll Free: +86 400 885 0369

# France, Switzerland, North Africa and French speaking African

countries **ENERPAC** Une division d'Actuant France S.A.S Zone Orlytech Bâtiment 516 1 allée du commandant Mouchotte CS 40351 91550 Paray-Vieille-Poste France T +33 1 60 13 68 68 F +33 1 69 20 37 50

# **Germany and Austria**

Actuant GmbH P.O. Box 300113 D-40401 Düsseldorf Willstätterstrasse 13 D-40549 Düsseldorf, Germany +49 211 471 490 +49 211 471 49 28

Actuant India Private Limited No. 10, Bellary Road, Sadashivanagar, Bangalore, Karnataka 560 080 India T +91 80 3928 9000

### Italy

ENERPAC S.p.A. Via Canova 4 20094 Corsico (Milano) +39 02 4861 111

+39 02 4860 1288

# Japan

Enerpac Co., Ltd. Besshocho 85-7 Kita-ku, Saitama-shi 331-0821, Japan T +81 48 662 4911

+81 48 662 4955

# Middle East, Egypt and Libya

ENERPAC Middle East FZE Plot M00737m 1242nd Street Jebel Ali Free Zone North P.O. Box 18004, Dubai United Arab Emirates +971 (0)4 8872686 F +971 (0)4 8872687

# Russia

Rep. office Enerpac Russian Federation Admirala Makarova Street 8 125212 Moscow, Russia T +7 495 98090 91 F +7 495 98090 92

# Norway

Sales Office Norway Unit 524, Nydalsveien 28, 0484 Oslo P.O. Box 4814, Nydalen 0422 Oslo Norway T +47 91 578 300

Southeast Asia, Hong Kong and Taiwan

Actuant Asia Pte Ltd. 83 Joo Koon Circle Singapore 629109 +65 68 63 0611 +65 64 84 5669 Toll Free: +1800 363 7722

## South Korea

Actuant Korea Ltd. 3Ba 717, Shihwa Industrial Complex Jungwang-Dong, Shihung-Shi, Kyunggi-Do Republic of Korea 429-450 T +82 31 434 4506 F +82 31 434 4507

Spain and Portugal

ENERPAC SPAIN, S.L. Avda. Valdelaparra N° 27 3a - L8 28108 Alcobendas (Madrid), Spain +34 91 884 86 06 +34 91 884 86 11

### Sweden, Denmark Finland and Iceland

Enerpac Scandinavia AB Kopparlundsvägen 14, 721 30 Västerås Sweden

T +46 (0) 771 41 50 00

# The Netherlands, Belgium, Luxembourg, Central and Eastern Europe,

Baltic States, Greece, Turkey and CIS countries ENERPAC B.V. Galvanistraat 115, 6716 AE Ede P.O. Box 8097, 6710 AB Ede The Netherlands +31 318 535 911

+31 318 535 848

♦ internet: www.enerpac.com

Enerpac Heavy Lifting Technology B.V.

Spinelstraat 15, 7554 TS Hengelo P.O. Box 421, 7550 AK Hengelo The Netherlands

T +31 74 242 20 45 F +31 74 243 03 38

# South Africa and other English speaking African countries

Enerpac Africa Pty Ltd. No. 5 Bauhinia Avenue Cambridge Office Park Block E Highveld Techno Park Centurion 0157 Republic of South Africa T: +27 12 940 0656

# United Kingdom and Ireland

ENERPAC UK Ltd. 5 Coopies Field Morpeth, Northumberland NE61 6JR, England T +44 1670 5010 00

## USA, Latin America and Caribbean

**ENERPAC World Headquarters** P.O. Box 3241 Milwaukee WI 53201-3241 USA N86 W12500 Westbrook Crossing Menomonee Falls, Wisconsin 53051 T +1 262 293 1600 F +1 262 293 7036 User inquiries:

T +1 800 433 2766 Distributor inquiries/orders:

T +1 800 558 0530

+1 800 628 0490

All Enerpac products are guaranteed against defects in workmanship and materials for as long as you own them.

For the location of your nearest authorized Enerpac Service Center, visit us at www.enerpac.com

040717

