

Repair Parts Sheet


PA-133, 7001, PA-135, PA-136 AIR HYDRAULIC PUMP

L1252 Rev. N 10/15

PA135 - For Date Codes Beginning with the Letter "A" or "B" PA133, 7001 & PA136 - For Date Codes Beginning with the Letter "C" or "D"

To Protect Your Warranty, Use Only ENERPAC Hydraulic Oil.

Enerpac recommends that all kit components be installed to insure optimum performance of the repaired product.



PA-133, 7001, PA-135, PA-136 Air Hydraulic Pump

Item	Part Number	Qty.	Description	Fig. No
1	DA5816900SR	1	Air Motor Assembly	
2A	CH210110	1	Spring	
2BB	*	1	Ball Seal	
2CC	*	1	O-Ring	
2D	*	2	Ball Seat	
2DD	CF318028	4	Cap Screw	
2E	*	2	Ball	
2EE	*	1	Conical Spring	
2FF	*	1	Filter	
2G	CH411013	1	Ball Guide	
2H	*	1	Ball	
2HH	DC1563013	1	Ball Guide	
2L	CH202950SR	1	Relief Valve Assy. (PA133 & PA135)	4
26	011202000011		(incl. items 9, 10, 14)	
2L	CH207950SR	1	Relief Valve Assy. (PA136)	4
			(incl. items 9, 10, 14)	
2N	DA2686299SR	1	Coupling V-Retainer	
2Z	*	1	Gasket	
5	A8009108SR	1	Washer (PA133) (incl. items 2A, 8, 52)	
5	DA1221108SR	1	Washer (PA135) (incl. items 2A, 8, 52)	
5	A8015108SR	1	Washer (PA136) (incl. items 2A, 8, 52)	
6	DA5290900SR1	1	Release Guide Assembly	2
•	BAGEOUCCOUT		(incl. items 2BB, 2DD, 2EE, 2Z, 10)	-
7	CH203950SR	1	Hydraulic Cylinder Assy (PA133, 7001)	5
·	011200000011		(incl. items 2D, 2E, 8, 10)	
7	DA1227950SR	1	Hydraulic Cylinder Assembly (PA135) (incl. items 2D, 2E, 8, 10)	5
7	CH208950W	1	Hydraulic Cylinder Assembly (PA136)	5
'	01120093000		(incl. items 2D, 2E, 8, 10)	
8	CB180040	1	Plunger (PA133)	
8	DA1219040	1	Plunger (PA135)	
8	CB185040	1	Plunger (PA136)	
9	*	1	Ball Seat	
10	*	4	Gasket	
11	CL166950SR	1	Hydraulic Body Assembly	
14	*	1	Plug	
19	*	1	Back-Up Washer	
24	CF692950W	1	Coupler Assembly	3
27	010323301		(incl. items 2D, 2G, 2H, 10)	0
26	CB108005SR	1	Base	
27	B1320028	2	Screw	
29	CB241218W	1	Treadle	
31	CF180900SR	1	Reservoir Assembly	
32	CL164950SR	1	Reservoir Cap (incl. item 19, 53)	
34	A8001018SR	1	Filter Kit	
35	CK352950SR	1	Poppet Guide Assembly	
36	CL163950SR1	1	Coupler Kit	
52	*	1	Rubber Washer	
53	*	1	O-Ring	
54B	×	1	Air Piston (new style)	
55B	• •	1	Glyd Ring	
56	• •	1	O-Ring	

★ Indicates items included in and available only as part of Pump Repair Kit PA133K3.

• Indicates items included in and available only as part of Air Piston Repair Kit CK354950SR.

NOTE: The back-up washer, Item 19 (B1014565) may be purchased separately from Pump Repair Kit PA133K3.

NOTE: Changes have been made in the design of the shuttle piston, end cover, and air cylinder that improve air motor performance. The new parts will not work when used with the existing old-style parts. If one of these parts requires replacement, a complete new air motor (DA5816900SR) must be used.

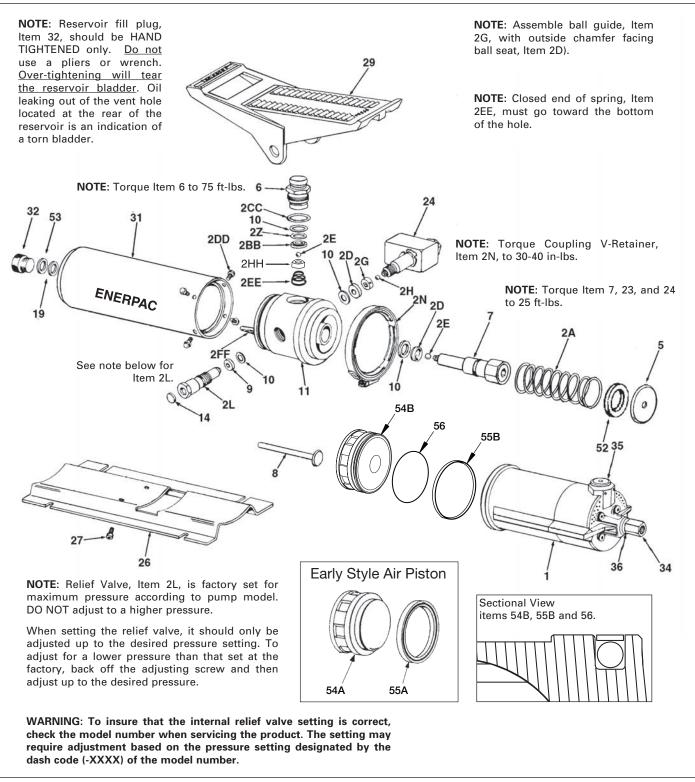


Figure 1, PA133, 7001, PA135, PA136 Air Hydraulic Pump

IMPORTANT:

To replace an early style air piston assembly:

Early style air piston assembly (items 54A and 55A) is no longer available.

If replacement is required, new style air piston assembly (items 54B, 55B and 56) must be used. Order Repair Kit CK354950SR. • Remove early style style air piston (item 54A) and U-Cup seal (item 55A) from open

end of air motor (item 1). These parts will not be reused and can be discarded.
If not pre-installed, install O-Ring (item 56) and Glyd Ring (item 55B), into groove on

- If not pre-installed, install O-Ring (item 56) and Glyd Ring (item 55B), into groove on new style air piston (item 54B).
- Apply grease to Glyd Ring (item 55B).

• Install new style air piston assembly (items 54B, 55B and 56) through open end of air motor (item 1).

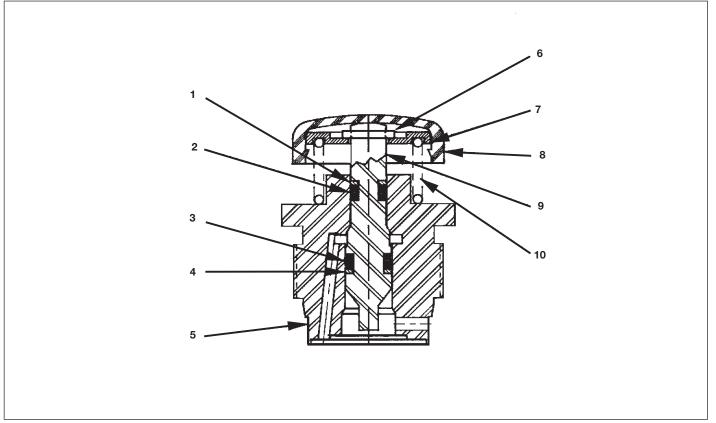


Figure 2, Release Plunger

Repair Parts List for Figure 2				
Item	Part Number	Qty.	Description	
1	*	1	Back-Up Washer	
2	*	1	O-Ring	
3	*	1	O-Ring	
4	*	1	Back-Up Washer	
5	DA5290900SR1	1	Release Guide Assembly	
6	*	1	Retaining Ring	
7	DA4848108	1	Spring Washer	
8	*	1	Сар	
9	DA4832040	1	Release Plunger	
10	*	1	Spring	
 Indicates items included in and available only as part of Release Plunger Kit DA4832040KR. NOTE: The Release Plunger Repair Kit (DA4832040KR) and Release Guide Assembly (DA5290900SR1) also include items 2BB, 2CC, 2E, 2EE, 2Z, and 10 from the Air Pump Assembly (Figure 1). NOTE: Repair Kit PA133K3 includes (1) DA4832040KR. NOTE: Pumps manufactured prior to November 1991 have a release plunger assembly that uses a roller in place of the cap now being used. The roller (CB923281), dowel pin (CH200061), and spring washer (CH198108) are available for service in Roller Replacement Kit CB923281SR. To replace the release plunger or release body, order a complete assembly (DA5290900SR1). 				

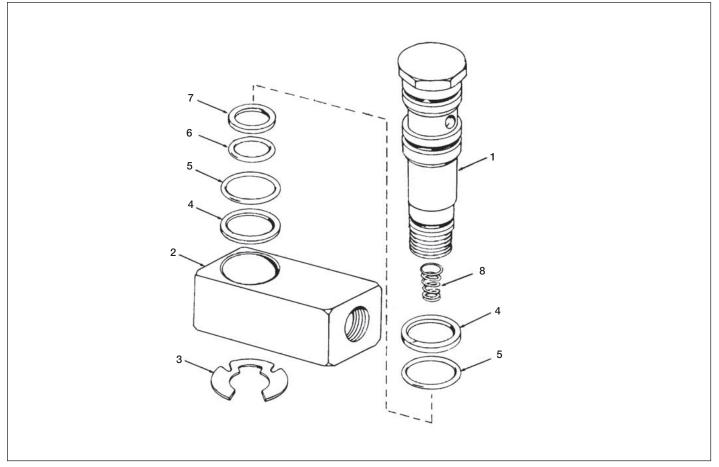


Figure 3, Swivel Coupler Assembly

Repair Parts List for Figure 3				
Item	Part Number	Qty.	Description	
1	CJ205416	1	Coupler Stem	
2	CJ204190	1	Coupler Body	
3	*	1	Retaining Ring	
4	*	2	Back-Up Washer	
5	*	2	O-Ring	
6	*	1	O-Ring	
7	*	1	Back-Up Washer	
8	*	1	Spring	
★ Indicates items included in and available only as part of Swivel Coupler Kit CF692950K1.				
NOTE: The Swivel Coupler Kit (CF692950W) contains items 2D, 2H, and 10 from the Air Pump Assembly (Figure 1).				
NOTE: Repair Kit PA133K3 includes (1) CF692950K1.				

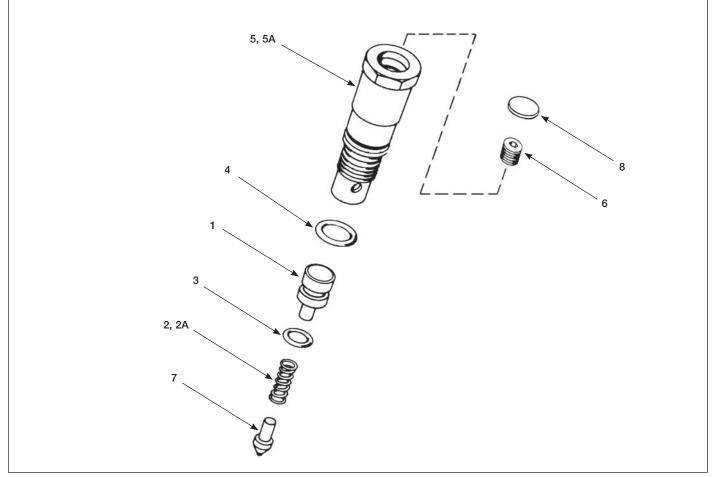


Figure 4, Relief Valve Assembly

	Repair Parts List for Figure 4			
Item	Part Number	Qty.	Description	
1	A8005007	1	Plug	
2	*	1	Spring (PA133 & PA135)	
2A	*	1	Spring (PA136)	
3	*	1	O-Ring	
4	*	1	O-Ring	
5	CH202950SR	1	Release Valve Assembly (PA133 & PA135)	
5A	CH207950SR	1	Release Valve Assembly (PA136)	
6	L86028	1	Set Screw	
7	CH180950W	1	Ball Guide Assembly	
8	*	1	Plug	
 Indicates items included in and available only as part of Relief Valve Repair Kit CH202950K. NOTE: The Relief Valve Repair Kit also includes Items 9 and 10 from the Air Pump Assembly, Figure 1. 				
NOTE: Relief Valve Repair Kit CH202950K contains two sizes of springs (item 2/2A). Use the spring from the kit that matches the spring				
removed from the relief valve.				
NOTE: Repair Kit PA133K3 includes (1) CH202950K.				
NOTE: Relief valve adjustments should only be performed by an Enerpac Authorized Service Center utilizing prescribed procedures and				

proper test equipment.

Apply one drop of Loctite #242 to threads or stake threads in Item 7 in only one place after assembly.

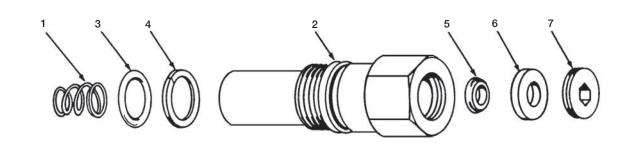


Figure 5, Hydraulic Cylinder

Repair Parts List for Figure 5					
Item	Part Number	Qty.	Description		
Model I	Model PA133, 7001				
1	*	1	Spring		
2	CH203950SR	1	Hydraulic Cylinder Assembly		
3	*	1	O-Ring		
4	*	1	Back-Up Washer		
5	*	1	U-Cup		
6	*	1	Back-Up Bearing		
7	*	1	Bearing Retainer		
Model	Model PA135				
1	*	1	Spring		
2	DA1227950SR	1	Hydraulic Cylinder Assembly		
3	*	1	O-Ring		
4	*	1	Back-Up Washer		
5	*	1	U-Cup		
6	*	1	Back-Up Bearing		
7	*	1	Bearing Retainer		
Model I	PA136				
1	*	1	Spring		
2	CH208950W	1	Hydraulic Cylinder Assembly		
3	*	1	O-Ring		
4	*	1	Back-Up Washer		
5	*	1	U-Cup		
6	*	1	Back-Up Bearing		
7	*	1	Bearing Retainer		
★ Indicates items included in and available only as part of Hydraulic Cylinder Repair Kit HCRK1.					
NOTE: HCRK1 is a universal kit and will service any of the three hydraulic cylinders listed.					
NOTE: Hydraulic Cylinder Repair Kit HCRK1 also includes Items 2D, 2E, and					

10 from the Air Pump Assembly (Figure 1).

NOTE: Repair Kit PA133K3 includes (1) HCRK1.

Enerpac Worldwide Locations

Australia and New Zealand

Actuant Australia Ltd. Block V Unit 3 Regents Park Estate 391 Park Road Regents Park NSW 2143 (P.O. Box 261) Australia T +61 (0)2 9743 8988 F +61 (0)2 9743 8648 sales-au@enerpac.com

Brazil

Power Packer do Brasil Ltda. Rua Luiz Lawrie Reid, 548 09930-760 - Diadema (SP) - Brazil T +55 11 5687 2211 Toll Free: 0800 891 5770 vendasbrasil@enerpac.com

China (Taicang)

Actuant (China) Industries Co. Ltd. No. 6 Nanjing East Road, Taicang Economic Dep Zone Jiangsu, China T +86 0512 5328 7500 F +86 0512 5335 9690 Toll Free: +86 400 885 0369 sales-cn@enerpac.com

France, Switzerland, North Africa and French speaking African countries ENERPAC

Une division d'ACTUANT France S.A.S. ZA de Courtaboeuf 32, avenue de la Baltique 91140 VILLEBON /YVETTE France T +33 1 60 13 68 68 F +33 1 69 20 37 50 sales-fr@enerpac.com

Germany and Austria

ENERPAC GmbH P.O. Box 300113 D-40401 Düsseldorf Willstätterstrasse 13 D-40549 Düsseldorf, Germany T +49 211 471 490 F +49 211 471 49 28 sales-de@enerpac.com

+ e-mail: info@enerpac.com

India

ENERPAC Hydraulics (India) Pvt. Ltd. No. 10, Bellary Road, Sadashivanagar, Bangalore, Karnataka 560 080 India T +91 80 3928 9000 info@enerpac.co.in www.enerpac.com

Italy

ENERPAC S.p.A. Via Canova 4 20094 Corsico (Milano) T +39 02 4861 111 F +39 02 4860 1288 sales-it@enerpac.com

Japan

Applied Power Japan LTD KK Besshocho 85-7 Kita-ku, Saitama-shi 331-0821, Japan T +81 48 662 4911 F +81 48 662 4955 sales-jp@enerpac.com

Middle East, Egypt and Libya

ENERPAC Middle East FZE Office 423, LOB 15 P.O. Box 18004, Jebel Ali, Dubai United Arab Emirates T +971 (0)4 8872686 F +971 (0)4 8872687 sales-ua@enerpac.com

Russia

Rep. office Enerpac Russian Federation Admirala Makarova Street 8 125212 Moscow, Russia T +7 495 98090 91 F +7 495 98090 92 sales-ru@enerpac.com

Southeast Asia, Hong Kong

and Taiwan Actuant Asia Pte Ltd. 83 Joo Koon Circle Singapore 629109 T +65 68 63 0611 F +65 64 84 5669 Toll Free: +1800 363 7722 sales-sg@enerpac.com

South Korea Actuant Korea Ltd.

3Ba 717, Shihwa Industrial Complex Jungwang-Dong, Shihung-Shi, Kyunggi-Do Republic of Korea 429-450 T +82 31 434 4506 F +82 31 434 4507 sales-kr@enerpac.com

Spain and Portugal

ENERPAC SPAIN, S.L. Avda. Los Frailes, 40 - Nave C & DPol. Ind. Los Frailes 28814 Daganzo de Arriba (Madrid) Spain T +34 91 884 86 06 F +34 91 884 86 11 sales-es@enerpac.com

Sweden, Denmark, Norway,

Finland and Iceland Enerpac Scandinavia AB Kopparlundsvägen 14, 721 30 Västerås Sweden T +46 (0) 771 41 50 00 scandinavianinquiries@enerpac.com

The Netherlands, Belgium, Luxembourg, Central and Eastern Europe, Baltic States, Greece, Turkey and CIS countries ENERPAC B.V. Galvanistraat 115, 6716 AE Ede P.O. Box 8097, 6710 AB Ede The Netherlands T +31 318 535 911 F +31 318 535 848 sales-nl@enerpac.com

Enerpac Integrated Solutions B.V.

Spinelstraat 15, 7554 TS Hengelo P.O. Box 421, 7550 AK Hengelo The Netherlands T +31 74 242 20 45 F +31 74 243 03 38 integratedsolutions@enerpac.com

internet: www.enerpac.com

South Africa and other English

speaking African countries Enerpac Africa Pty Ltd. No. 5 Bauhinia Avenue Cambridge Office Park Block E Highveld Techno Park Centurion 0157 Republic of South Africa T: +27 12 940 0656 sales-za@enerpac.com

United Kingdom and Ireland

ENERPAC UK Ltd. 5 Coopies Field Morpeth, Northumberland NE61 6JR, England T +44 (0) 1670 5016 50 F +44 (0) 1670 5016 51 sales-uk@enerpac.com

USA, Latin America and Caribbean

ENERPAC World Headquarters P.O. Box 3241 Milwaukee WI 53201-3241 USA N86 W12500 Westbrook Crossing Menomonee Falls, Wisconsin 53051 T +1 262 293 1600 F +1 262 293 7036 User inquiries: T +1 800 433 2766 Distributor inquiries/orders: T +1 800 558 0530 F +1 800 628 0490 Technical inquiries: techservices@enerpac.com sales-us@enerpac.com

All Enerpac products are guaranteed against defects in workmanship and materials for as long as you own them.

For the location of your nearest authorized Enerpac Service Center, visit us at www.enerpac.com

082615